Morning Comment

AIB Treasury Economic Research Unit



Wednesday 17 January 2024 08:02 am

EUR/USD back below \$1.09

Investor sentiment continued to hold a subdued tone yesterday, as US markets re-opened after a long weekend. The Euro Stoxx 50 fell for a second day running, down 0.2%. On Wall Street, the S&P 500 edged 0.4% lower. In terms of fixed income, UK Gilt and German Bund yields were little changed, while US Treasury yields rose by 3-6bps along the curve.

Meanwhile, remarks from Fed Governor Waller led to a modest firming in US futures contracts yesterday. Waller, acknowledged that the Fed may be able to cut rates this year, but reiterated that the timing and total magnitude of rate cuts will depend on the incoming data. Investors reduced bets that the Fed will cut rates in March and scaled back the total amount of tightening priced in for this year to 155bps following the comments.

On the currency front, the main FX pairs once again operated in narrow trading ranges. Of the limited price action to register, the euro was under some slight downward pressure. This saw EUR/USD fall to \$1.087, its lowest level since the 13th of December.

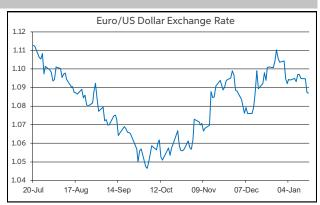
In level terms, EUR/USD opens this morning between \$1.08-1.09. GBP/USD is changing hands down near the midpoint of \$1.26-1.27. Elsewhere, EUR/GBP is trading just below the 86p threshold.

Already this morning, UK CPI inflation for December has printed above the consensus. The headline rate rose to 4% from 3.9%, while core CPI remained at 5.1%. Sterling has been holding a firmer tone in early trading following the release. Later today, the final reading of Eurozone inflation is set to confirm headline HICP rose to 2.9% and core HICP eased to 3.9% in December. In the US, retail sales and industrial production for December are due.

Daniel Noonan, Economist, AIB

Today's Opening FX Rates				
		% Change		
		Day *	End 2023	
EUR/USD	1.0875	-0.35	-1.46	
EUR/GBP	0.859	-0.19	-0.90	
GBP/USD	1.2657	-0.17	-0.57	
GBP/EUR	1.1634	0.19	0.91	
USD/JPY	147.79	1.12	4.77	
EUR/JPY	160.75	0.76	3.29	
* v Previous Day's European Open				

Opening Interest Rates						
		Money Market		Swap Rates		
	Base Rate	1-Mth	3-Mth	1-Yr	2-Yr	5-Yr
USD	5.38	5.45	5.58	5.02	4.41	3.99
EUR	4.50	3.87	3.93	3.51	2.99	2.65
GBP	5.25	5.19	5.21	4.84	4.48	3.94









All rates quoted are indicative market rates

See Next Page for More Rates

See Next Page For More Rates & Charts

FX Spot Karl Cooke Shane Gargan FX Options Mark Tuite Reuters AIBG.I Morning Comment John Fahey john.j.fahey@aib.ie

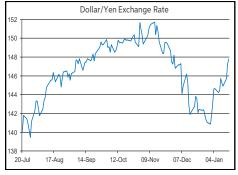
Opening Levels



Euro	
EUR/GBP	0.859
EUR/USD	1.0875
EUR/JPY	160.75
EUR/SEK	11.3747
EUR/DKK	7.4582
EUR/NOK	11.4122
EUR/CHF	0.9374
EUR/AUD	1.659
EUR/HKD	8.5091
EUR/CAD	1.47

Sterling			
GBP/EUR	1.1634		
GBP/USD	1.2657		
GBP/CAD	1.7109		
GBP/NZD	2.0673		
GBP/JPY	187.06		
GBP/SEK	13.237		
GBP/DKK	8.6786		
GBP/NOK	13.2827		
GBP/CHF	1.0911		
GBP/AUD	1.9308		

Dollar				
USD/JPY	147.79			
USD/CAD	1.3515			
USD/CHF	0.8619			
USD/CNY	7.1965			
USD/BRL	4.9258			
USD/RUB	88.5375			
USD/INR	83.0719			
AUD/USD	0.6555			
NZD/USD	0.6122			



US Swap Curve Offer Rates : Money Rates to 1 Year

6.25

6.00 5.75 5.50 5.25

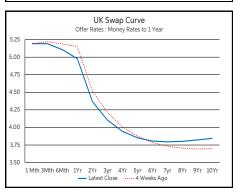
5.00

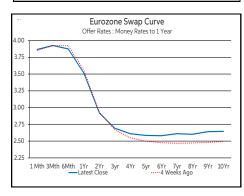
4.75 4.50

4.25

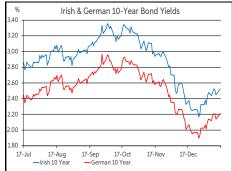
1.00







1 Mth 3Mth 6Mth 1Yr 2Yr 3yr 4Yr 5yr 6Yr 7yr 8Yr 9Yr 10Yr
— Latest Close ----- 4 Weeks Ago



	Debt	Markets			
		Change bps			
	Close	Day	4 Weeks	End 23	
10 Year Yield %					
US	4.05	+12	+12	+19	
Germany	2.22	+2	+20	+19	
UK	3.80	+0	+14	+26	
Ireland	2.57	+4	+24	+18	
Belgium	2.86	+2	+21	+18	
France	2.75	+2	+23	+19	
Italy	3.83	+2	+19	+13	
Spain	3.17	+2	+22	+18	
Portugal	2.95	+2	+22	+16	
Greece	3.29	-4	+12	+22	
5 Year Swap %					
US	3.91	+11	-O	+12	
Eurozone	2.59	+2	+10	+16	
UK	3.85	+3	-2	+20	
2 Year Swap %					
US	4.33	+8	-17	-O	
Eurozone	2.92	+0	-1	+12	
UK	4.37	+3	-14	+11	
10 Year Governm	ent Bond Spre	ads to Ben	chmark bps		
Ireland	35	+2	+4	-O	
Belgium	64	-O	+1	-1	
France	53	-0	+3	+0	
Italy	161	+0	-1	-6	
Spain	96	+0	+1	-1	
Portugal	73	+0	+2	-2	
Greece	108	-5	-8	+3	

Commodities				
	% Change			
	Close	Day	4 Weeks	End 23
Brent Oil	78.29	+0.18	-1.19	+1.62
West Texas Oil	71.65	-0.17	-1.90	-1.27
Gold \$	2027.6	-1.31	-0.61	-1.70

This publication is for information purposes and is not an invitation to deal. The information is believed to be reliable but is not guaranteed. Any expressions of opinions are subject to change without notice. This publication is not to be reproduced in whole or in part without prior permission. In the Republic of Ireland it is distributed by Allied Irish Banks, p.l.c. in the UK it is distributed by Allied Irish Banks, p.l.c. and Allied Irish Bank (GB). In Northern Ireland it is distributed by Allied Irish Bank (NI). In the United States of America it is distributed by Allied Irish Banks, p.l.c., allied Irish Banks, p.l.c., is regulated by the Central Bank of Ireland. Allied Irish Bank (GB) and AlB (NI) are trade marks used under licence by AlB Group (UK) p.l.c. (a wholly owned subsidiary of Allied Irish Banks, p.l.c.), incorporated in Northern Ireland. Registered Office 92 Ann Street, Belfast BT1 3HH. Registered Number NI018800. Authorised by the Prudential Regulation Authority and regulated by the Financial Conduct Authority and the Prudential Regulation Authority. In the United States of America, Allied Irish Banks, p.l.c., New York Branch, is a branch licensed by the New York State Department of Financial Services. Deposits and other investment products are not FDIC insured, they are not guaranteed by any bank and they may lose value. Please note that telephone calls may be recorded in line with market practice.