## **Morning Comment**

AIB Treasury Economic Research Unit



Thursday 07 March 2024 08:01 am

## ECB policy decision due today

Yesterday, equity markets on both sides of the Atlantic erased most of their losses from the day prior. Both the Euro Stoxx 50 and the S&P 500 rebounded by 0.5%. On bond markets, European yields were little changed. In the US, Treasury yields fell by 4-5bps, amid a marginal softening in US futures contracts.

The slight softening in US market rate expectations coincided with remarks from Fed Chair Powell in testimony to Congress. In truth, Powell did not offer much in the way of fresh insights into the Fed's view on the outlook. He reiterated that it will probably be "appropriate to begin dialling back" interest rates later this year, but that further confidence that inflation will progress to 2% was needed before doing so.

Currency-wise, against this backdrop the dollar was under some downward pressure. The dollar-index (a measure of the currency's value versus a number of peers) fell to its lowest level since the start of February. From a sterling perspective, the currency was unmoved by the UK Spring Budget.

In level terms, the softer tone to the dollar sees EUR/USD open this morning near \$1.09, having traded above it yesterday. GBP/USD is changing hands in the lower half of the \$1.27-1.28 range. Meantime, EUR/GBP remains at the halfway mark of 85-86p.

Turning to the day ahead, the main focus will be on the ECB monetary policy meeting announcement. No changes to policy are anticipated, but updates to the ECB staff projections and the press conference with President Lagarde will garner attention. Thus, the meeting poses some event risk for the euro. In the US, further testimony from Chair Powell will also be of interest.

Daniel Noonan, Economist, AIB

Today's Opening FX Rates				
		% Change		
		Day *	End 2023	
EUR/USD	1.0893	0.37	-1.30	
EUR/GBP	0.8554	0.12	-1.32	
GBP/USD	1.2734	0.24	0.04	
GBP/EUR	1.1688	-0.12	1.33	
USD/JPY	147.96	-1.30	4.89	
EUR/JPY	161.2	-0.93	3.58	
* v Previous Day's European Open				
See Next Page for More Rates				

Opening Interest Rates						
	Money Market Swap Rates				;	
	<b>Base Rate</b>	1-Mth	3-Mth	1-Yr	2-Yr	5-Yr
USD	5.38	5.44	5.59	5.27	4.75	4.16
EUR	4.50	3.87	3.93	3.67	3.18	2.73
GBP	5.25	5.19	5.21	4.99	4.77	4.18









All rates quoted are indicative market rates

See Next Page For More Rates & Charts

FX Spot Karl Cooke Shane Gargan FX Options Mark Tuite Reuters AIBG.I Morning Comment John Fahey john.j.fahey@aib.ie

## **Opening Levels**



Euro	
EUR/GBP	0.8552
EUR/USD	1.0892
EUR/JPY	161.2
EUR/SEK	11.2125
EUR/DKK	7.454
EUR/NOK	11.4133
EUR/CHF	0.9603
EUR/AUD	1.6532
EUR/HKD	8.516
EUR/CAD	1.4712

Sterling			
GBP/EUR	1.1687		
GBP/USD	1.2734		
GBP/CAD	1.7198		
GBP/NZD	2.0701		
GBP/JPY	188.42		
GBP/SEK	13.1046		
GBP/DKK	8.7111		
GBP/NOK	13.3417		
GBP/CHF	1.1223		
GBP/AUD	1.9324		

Dollar				
USD/JPY	147.97			
USD/CAD	1.3505			
USD/CHF	0.8815			
USD/CNY	7.1983			
USD/BRL	4.9446			
USD/RUB	90.7125			
USD/INR	82.79			
AUD/USD	0.6589			
NZD/USD	0.615			



US Swap Curve Offer Rates : Money Rates to 1 Year

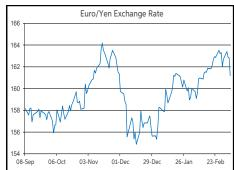
6.25

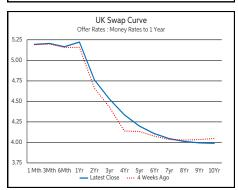
5.75 5.50

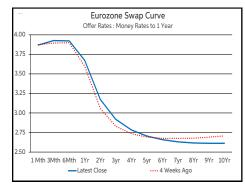
5.25

4.75

4.50 4.25 4.00







1 Mth 3Mth 6Mth 1Yr 2Yr 3yr 4Yr 5yr 6Yr 7yr 8Yr 9Yr 10Yr
— Latest Close ----- 4 Weeks Ago



	Debt	Markets				
			Change bps			
	Close	Day	4 Weeks	End 23		
10 Year Yield %						
US	4.11	-4	-1	+24		
Germany	2.33	+1	+3	+30		
UK	3.99	-2	+0	+45		
Ireland	2.72	-0	-6	+33		
Belgium	2.87	-0	-8	+19		
France	2.79	-0	-4	+23		
Italy	3.66	-5	-23	-4		
Spain	3.16	-2	-8	+17		
Portugal	2.99	+5	-3	+21		
Greece	3.30	-2	-6	+22		
5 Year Swap %						
US	4.13	-2	+7	+34		
Eurozone	2.71	-0	+2	+28		
UK	4.20	-2	+12	+55		
2 Year Swap %						
US	4.72	+1	+18	+39		
Eurozone	3.17	-1	+12	+38		
UK	4.76	-1	+11	+50		
10 Year Governme	nt Bond Spread	s to Benchn	 nark bps			
Ireland	39	-1	-9	+3		
Belgium	54	-1	-11	-11		
France	46	-1	-7	-7		
Italy	133	-6	-27	-34		
Spain	83	-3	-12	-14		
Portugal	66	+4	-6	-10		
Greece	97	-3	-9	-8		

Commodities					
		% Change			
	Close Day 4 Weeks End 23				
Brent Oil	82.96	+1.12	+4.73	+7.68	
West Texas Oil	71.65	-0.17	-1.90	-1.27	
Gold \$	2148.3 +0.98 +5.61 +4.15				

This publication is for information purposes and is not an invitation to deal. The information is believed to be reliable but is not guaranteed. Any expressions of opinions are subject to change without notice. This publication is not to be reproduced in whole or in part without prior permission. In the Republic of Ireland it is distributed by Allied Irish Banks, p.l.c. in the UK it is distributed by Allied Irish Banks, p.l.c. and Allied Irish Bank (GB). In Northern Ireland it is distributed by Allied Irish Bank (NI). In the United States of America it is distributed by Allied Irish Banks, p.l.c., allied Irish Banks, p.l.c., is regulated by the Central Bank of Ireland. Allied Irish Bank (GB) and AlB (NI) are trade marks used under licence by AlB Group (UK) p.l.c. (a wholly owned subsidiary of Allied Irish Banks, p.l.c.), incorporated in Northern Ireland. Registered Office 92 Ann Street, Belfast BT1 3HH. Registered Number NI018800. Authorised by the Prudential Regulation Authority and regulated by the Financial Conduct Authority and the Prudential Regulation Authority. In the United States of America, Allied Irish Banks, p.l.c., New York Branch, is a branch licensed by the New York State Department of Financial Services. Deposits and other investment products are not FDIC insured, they are not guaranteed by any bank and they may lose value. Please note that telephone calls may be recorded in line with market practice.