Morning Comment

AIB Treasury Economic Research Unit



Monday 23 October 2023 07:18 am

ECB policy meeting in focus this week

There was a cautious mood on markets last week, as rising bond yields and concerns of the potential for a wider conflict in the Middle East weighed on sentiment. The Euro Stoxx 50 shed 2.7%, while the S&P 500 fell by 2.4%. Meantime, oil prices continued to rise, with Brent crude up above \$93 per barrel during last week, although, it has eased back below this level currently.

On bond markets, amid volatile trading conditions, medium to long term yields moved sharply higher across the board, reflecting the "higher for longer" interest rate outlook. Most notably, 10-year US Treasury and UK Gilt yields rose by circa 25bps on the week, to 4.9% and 4.65%, respectively. The 10-year German Bund moved up by a more modest 14bps to 2.9%.

Currency-wise, somewhat surprisingly against this backdrop, the euro was holding a slightly firmer tone. The single currency gained between 0.4-0.7% versus the dollar, sterling and yen last week. However, there were no obvious catalysts for the move.

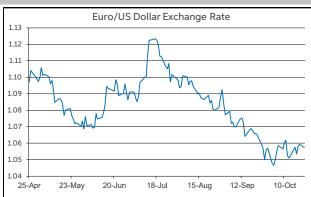
In level terms, EUR/USD opens this morning in the upper half of the \$1.05-1.06 range. EUR/GBP is operating up at 87p threshold also. Meantime, GBP/USD is changing hands close to the midpoint of the \$1.21-1.22 corridor. EUR/JPY is near the halfway mark of ¥158-159, having started last week near ¥157.

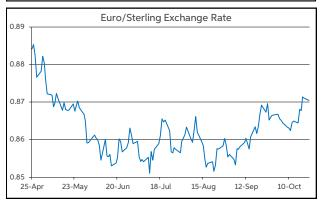
This week, the main focus will be the ECB monetary policy decision on Thursday. The central bank is widely expected to leave interest rates on hold. However, the post-meeting press conference will garner close attention. Data-wise, the flash PMIs in the US, UK and Eurozone for October are due. US Core-PCE inflation for September and the first reading of Q3 GDP will also be released.

Daniel Noonan, Economist, AIB

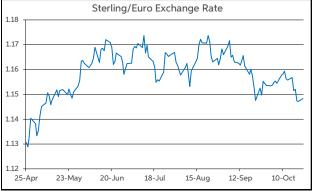
Today's Opening FX Rates					
		% Change			
		Day *	End 2022		
EUR/USD	1.0572	-0.01	-1.21		
EUR/GBP	0.8703	-0.14	-1.59		
GBP/USD	1.2145	0.11	0.40		
GBP/EUR	1.1484	0.14	1.62		
USD/JPY	149.94	0.06	14.36		
EUR/JPY	158.55	0.04	13.01		
* v Previous Day's European Open					
See Next Page for More Rates					

Opening Interest Rates						
	Money Market Swap Rates					
	Base Rate	1-Mth	3-Mth	1-Yr	2-Yr	5-Yr
USD	5.38	5.45	5.66	5.66	5.29	4.95
EUR	4.50	3.86	3.97	4.09	3.78	3.45
GBP	5.25	5.21	5.26	5.36	5.38	4.99









All rates quoted are indicative market rates

See Next Page For More Rates & Charts

FX Spot	Karl Cooke Shane Gargan	FX Options	Mark Tuite	AIBG.I 00353-1-7724018	Morning Comment	John Fahey john.j.fahey@aib.ie
	J					, , , , , ,

Monday 23 October 2023 07:18 am

Opening Levels



Euro	
EUR/GBP	0.8703
EUR/USD	1.0572
EUR/JPY	158.55
EUR/SEK	11.62
EUR/DKK	7.4614
EUR/NOK	11.7198
EUR/CHF	0.9465
EUR/AUD	1.6746
EUR/HKD	8.2743
EUR/CAD	1.4499

Sterling				
GBP/EUR	1.1484			
GBP/USD	1.2145			
GBP/CAD	1.6657			
GBP/NZD	2.0843			
GBP/JPY	182.1			
GBP/SEK	13.3481			
GBP/DKK	8.5716			
GBP/NOK	13.456			
GBP/CHF	1.0873			
GBP/AUD	1.9237			

Dollar				
USD/JPY	149.94			
USD/CAD	1.3714			
USD/CHF	0.8951			
USD/CNY	7.3171			
USD/BRL	5.0322			
USD/RUB	95.5025			
USD/INR	83.145			
AUD/USD	0.6313			
NZD/USD	0.5825			



US Swap Curve Offer Rates : Money Rates to 1 Yea

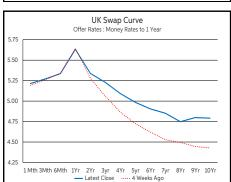
6.25

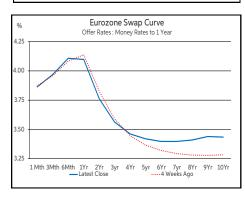
5.75

5.25

4.25







1 Mth 3Mth 6Mth 1Yr 2Yr 3yr 4Yr 5yr 6Yr 7yr 8Yr 9Yr 10Yr
Latest Close 4 Weeks Ago



	Debt	Markets				
			Change bps			
	Close	Day	4 Weeks	End 22		
10 Year Yield %						
US	4.91	-8	+48	+104		
Germany	2.88	-4	+15	+32		
UK	4.65	-O	+40	+99		
Ireland	3.34	-2	+18	+19		
Belgium	3.56	-3	+18	+36		
France	3.51	-3	+23	+40		
Italy	4.92	-2	+33	+22		
Spain	4.00	-3	+19	+34		
Portugal	3.62	-3	+11	+2		
Greece	4.36	-2	+13	-23		
5 Year Swap %						
US	4.86	-10	+27	+87		
Eurozone	3.42	-6	+6	+19		
UK	4.99	-8	+26	+68		
 2 Year Swap %						
US	5.24	-7	-2	+56		
Eurozone	3.76	-8	-5	+37		
UK	5.34	-10	+7	+66		
 10 Year Governme	ent Bond Spre	ads to Ben	chmark bps			
Ireland	46	+2	+3	-13		
Belgium	67	+1	+3	+4		
France	63	+2	+8	+8		
Italy	204	+2	+19	-10		
Spain	112	+1	+4	+2		
Portugal	73	+1	-4	-31		
Greece	147	+2	-2	-55		

Commodities								
		% Change						
	Close	Close Day 4 Weeks End 22						
Brent Oil	92.16	-0.24	-1.19	+7.28				
West Texas Oil	89.12	-0.26	-0.98	+11.18				
Gold\$	1981.0	+0.37	+2.91	+8.59				

This publication is for information purposes and is not an invitation to deal. The information is believed to be reliable but is not guaranteed. Any expressions of opinions are subject to change without notice. This publication is not to be reproduced in whole or in part without prior permission. In the Republic of Ireland it is distributed by Allied Irish Banks, p.l.c. in the UK it is distributed by Allied Irish Banks, p.l.c. and Allied Irish Bank (GB). In Northern Ireland it is distributed by Allied Irish Bank (NI). In the United States of America it is distributed by Allied Irish Banks, p.l.c., allied Irish Banks, p.l.c., is regulated by the Central Bank of Ireland. Allied Irish Bank (GB) and AlB (NI) are trade marks used under licence by AlB Group (UK) p.l.c. (a wholly owned subsidiary of Allied Irish Banks, p.l.c.), incorporated in Northern Ireland. Registered Office 92 Ann Street, Belfast BT1 3HH. Registered Number NI018800. Authorised by the Prudential Regulation Authority and regulated by the Financial Conduct Authority and the Prudential Regulation Authority. In the United States of America, Allied Irish Banks, p.l.c., New York Branch, is a branch licensed by the New York State Department of Financial Services. Deposits and other investment products are not FDIC insured, they are not guaranteed by any bank and they may lose value. Please note that telephone calls may be recorded in line with market practice.